

OXFORD CAMBRIDGE AND RSA EXAMINATIONS

Advanced Subsidiary General Certificate of Education Advanced General Certificate of Education

MATHEMATICS 4736

Decision Mathematics 1

Specimen Paper

Additional materials:
Answer booklet
Graph paper
List of Formulae (MF 1)

TIME 1 hour 30 minutes

INSTRUCTIONS TO CANDIDATES

- Write your Name, Centre Number and Candidate Number in the spaces provided on the answer booklet.
- Answer all the questions.
- Give non-exact numerical answers correct to 3 significant figures, unless a different degree of accuracy is specified in the question or is clearly appropriate.
- You are permitted to use a graphic calculator in this paper.

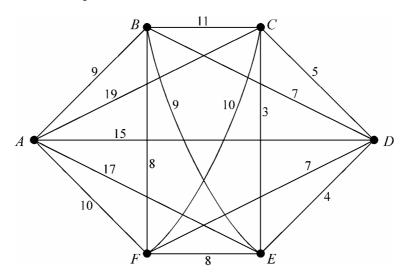
INFORMATION FOR CANDIDATES

- The number of marks is given in brackets [] at the end of each question or part question.
- The total number of marks for this paper is 72.
- Questions carrying smaller numbers of marks are printed earlier in the paper, and questions carrying larger numbers of marks later in the paper.
- You are reminded of the need for clear presentation in your answers.

The graph K_5 has five nodes, A, B, C, D and E, and there is an arc joining every node to every other node.

	(i)	Draw the graph I	K ₅ and state how you know that it is Eulerian.	[2]	
	(ii)	By listing the arcs involved, give an example of a path in K_5 . (Your path must include more th one arc.)			
	(iii)	By listing the arc	s involved, give an example of a cycle in K_5 .	[1]	
2	the a	s question is about a simply connected network with at least three arcs joining 4 nodes. The weights on arcs are all different and any direct paths always have a smaller weight than the total weight of any rect paths between two vertices.			
	(i)	Kruskal's algorithm is used to construct a minimum connector. Explain why the arcs with the smallest and second smallest weights will always be included in this minimum connector. [3]			
	(ii)	Draw a diagram minimum connec	to show that the arc with the third smallest weight need not always be include tor.	d in a	
3	(i)	Use the shuttle so	ort algorithm to sort the list 6 3 8 3 2		
		into increasing order. Write down the list that results from each pass through the algorithm. [5]			
	(ii)	Shuttle sort is a q	uadratic order algorithm. Explain briefly what this statement means.	[3]	
4	[Ans	swer this question on the insert provided.]			
	An a	algorithm involves the following steps.			
		Step 1:	Input two positive integers, A and B . Let $C = 0$		
		Step 2:	If B is odd, replace C by $C + A$.		
		Step 3:	If $B = 1$, go to step 6.		
		Step 4:	Replace A by $2A$. If B is even, replace B by $B \div 2$, otherwise replace B by $(B-1) \div 2$.		
		Step 5:	Go back to step 2.		
		Step 6:	Output the value of <i>C</i> .		
	(i)	Demonstrate the	use of the algorithm for the inputs $A = 6$ and $B = 13$.	[5]	
	(ii)	When $B = 8$, whoriginal inputs?	at is the output in terms of A ? What is the relationship between the output ar	nd the [4]	

5 [Answer this question on the insert provided.]



In this network the vertices represent towns, the arcs represent roads and the weights on the arcs show the shortest distances in kilometres.

(i) The diagram on the insert shows the result of deleting vertex F and all the arcs joined to F. Show that a lower bound for the length of the travelling salesperson problem on the original network is 38 km.

[4]

The corresponding lower bounds by deleting each of the other vertices are:

 $A:40 \text{ km}, \quad B:39 \text{ km}, \quad C:35 \text{ km}, \quad D:37 \text{ km}, \quad E:35 \text{ km}.$

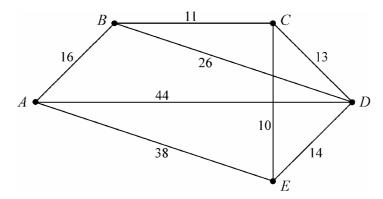
The route A-B-C-D-E-F-A has length 47 km.

- (ii) Using only this information, what are the best upper and lower bounds for the length of the solution to the travelling salesperson problem on the network? [2]
- (iii) By considering the orders in which vertices C, D and E can be visited, find the best upper bound given by a route of the form $A-B-\ldots -F-A$. [3]

4736 Specimen Paper [Turn over

6 [Answer part (i) of this question on the insert provided.]

The diagram shows a simplified version of an orienteering course. The vertices represent checkpoints and the weights on the arcs show the travel times between checkpoints, in minutes.



(i) Use Dijkstra's algorithm, **starting from checkpoint** *A*, to find the least travel time from *A* to *D*. You must show your working, including temporary labels, permanent labels and the order in which permanent labels were assigned. Give the route that takes the least time from *A* to *D*. [6]

(ii) By using an appropriate algorithm, find the least time needed to travel **every arc** in the diagram starting and ending at A. You should show your method clearly. [6]

(iii) Starting from A, apply the nearest neighbour algorithm to the diagram to find a cycle that visits every checkpoint. Use your solution to find a path that visits every checkpoint, starting from A and finishing at D. [3]

7 Consider the linear programming problem:

maximise
$$P = 4y - x$$
,
subject to $x + 4y \le 22$,
 $x + y \le 10$,
 $-x + 2y \le 8$,
and $x \ge 0$, $y \ge 0$.

(i) Represent the constraints graphically, shading out the regions where the inequalities are **not** satisfied. Calculate the value of x and the value of y at each of the vertices of the feasible region. Hence find the maximum value of P, clearly indicating where it occurs. [8]

(ii) By introducing slack variables, represent the problem as an initial Simplex tableau and use the Simplex algorithm to solve the problem. [10]

(iii) Indicate on your diagram for part (i) the points that correspond to each stage of the Simplex algorithm carried out in part (ii). [2]

physicsandmathstutor.com

		Candidate	
Candidate Name	Centre Number	Number	\bigcirc C
			OC
			RECOGN



OXFORD CAMBRIDGE AND RSA EXAMINATIONS

Advanced Subsidiary General Certificate of Education Advanced General Certificate of Education

MATHEMATICS 4736

Decision Mathematics 1 INSERT for Questions 4, 5 and 6

Specimen Paper

INSTRUCTIONS TO CANDIDATES

- This insert should be used to answer Questions 4, 5 and 6 (i).
- Write your Name, Centre Number and Candidate Number in the spaces provided at the top of this page.
- Write your answers to Questions **4**, **5** and **6** (i) in the spaces provided in this insert, and attach it to your answer booklet.

4 (i)

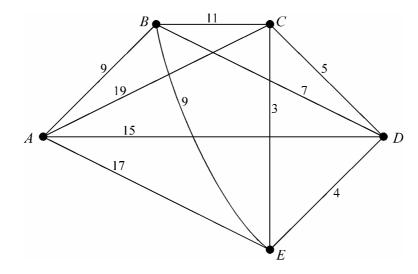
STEP	A	В	C
1			
2			
_			
_			

(ii)

STEP	A	В	C
1			
2			

.....

5 (i)



•••••		• • • • • • • • • • • • • • • • • • • •	•••••	• • • • • • • • • • • • • • • • • • • •	•••••
•••••	•••••	• • • • • • • • • • • • • • • • • • • •	•••••	• • • • • • • • • • • • • • • • • • • •	•••••

(ii)	Upper bound =	km
	Lower bound =	km

(iii)	
` ,	
	Best upper bound = km

6 **(i)** 16 13 26 44 10 14 38 EKey: Order of becoming permanent Permanent value Temporary values (do not cross out working) Least travel time = minutes

Route: *A* – – *D*